

## RFTxV516-636

#### **Features:**

- Long Battery Life
- Economical
- Small & Rigid design

### **Description:**

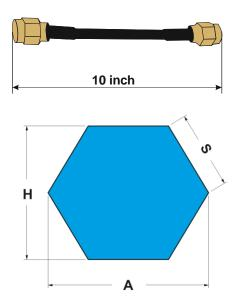
The RFTxV516-636 is a signal source which operates from 51MHz to 63MHz.The signal output uses an SMA connector to facilitate the connection to RF test equipment.

### **Applications:**

- Scientific equipment manufacturing
- EMC Test laboratories
- Antenna manufacturing
- Testing of shielding effectiveness
- Engineering and technical colleges
- Radio/Television broadcast
- As an IF for ISM band products

### **Standard Accessories:**

- Charger
- SMA(M) to SMA(M) 50 Ohms cable 10"



# **RFTx Signal Source**

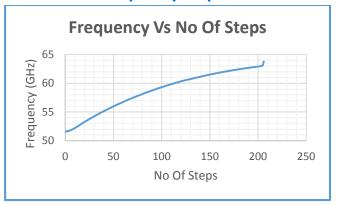


Electrical Specifications:	
Frequency Range:	51 MHz to 63 MHz
Output Power:	0 ±1 dBm
Harmonics:	-6dBc
VSWR:	2:1, all Phases
Output Impedance:	50 Ohm
Mode of Operation:	Single/ Sweep
Sweep Time:	1s/2s/5s/10s
Phase Noise:	-117 dBc/Hz @100 kHz
Center Frequency Drift:	±1 %
Number of Steps:	206
Display :	4 Digit 7 Segment
Operating temperature:	0 °C to 50 °C
Battery Operation :	8 Hours on a single charge
Connector:	SMA Female
Power Consumption:	0.3 Watt (Max.)
Mechanical Specifications:	
Dimension:	Across sides (H) = 115mm
	Side (S) = 66.4mm
Shape:	Hexagonal shape
Weight:	300gm
Size (A x H) :	138.2mm x 115mm

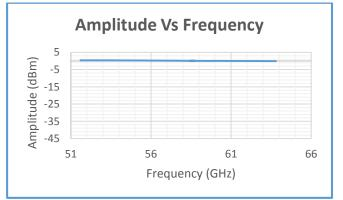


## **RFTx Signal Source**

### **Normalized Frequency steps:**



### Normalized Amplitude Value (dBm):



### Normalized Harmonic Output Spectrum:

